



Wood Words

The Newsletter of the Kansas City Woodworkers' Guild

From the President

Over the last several months there has been a group of members that exemplify what we strive for as a Guild. Some years ago, the Guild had a major fundraiser that paid for our first shop. Those working on that project built the furniture for Andre's Confiserie Suisse on 5018 Main Street Kansas City, MO. They built the tables, chairs and benches for the dining area. These pieces were made in a Swiss style and have been well cared for by Andre's over the years.

Several months ago, we were approached by the Andre's management with the request to make more tables and benches to match the ones that we made previously. The craftsmanship, skill and

beauty of the new pieces are something that we as a Guild can take pride in. I know that I cannot mention everybody but the project was headed up by Roger Bartlett with help from David Kraatz, Jerry Thompson, Ron Lomax, Jon Sloss, Gary Mielke, Mike Jones, and Jim Bany, to mention a few.

Ronald Mohler President



It is easy to look at the thin strip that is left after ripping your board and think "someone could use that for banding". You are treading into the wood hoarder territory, except you're filling up the Guild shop instead of your garage.

Thank you for sharing your extra wood with your Guild members and thank you for throwing your trash away.




Chuck Saunders Director of Assets

News in Brief

- Epilog Demonstration September 20th
- No Auction this year
- Open House October 1st

KCWG Walnut Level Sponsors









From the Shop

We love wood. We buy it, find it, save it from the wood pile or salvage from previous uses. When we cut it into the parts for our projects, sometimes there is a bit left over. That which is too small to save for another part is what we call scrap. In the shop, we have a bin we call the Scrap Bin where you can leave that piece that is too small for you to keep but still big enough that someone else could use. What a great way to share with your fellow woodworker and conserve our treasured resource!

Well maybe there needs to be some differentiation between our beloved scrap and it's rhyming brother—there is scrap and there is . . . trash. Trash is the wood that is too small to use for any project other than pen blanks or filling up the scrap bin. Sometimes we have to let go, we can't save everything that is bigger than sawdust. If you want to take the small pieces home, help yourself, but please limit feeding the scrap bin to pieces that could be used for other projects. And I don't mean projects for the Miniature Museum.

Epilog representative, Terry Viles, will be

September Monthly Meeting—Epilog Laser

September 20th



demonstrating Epilog laser engraving on an Epilog Mini 24, 40-volt model which can handle pieces up to 12-inches by 24inches. Terry will also discuss laser programming similarities with a CNC router, pointing out that it is much simpler to program because it only operates in twodimensions and can even work with Microsoft Word when burning text. It can use a basic graphing program and can be used to burn in three-dimensions. You can burn wood, leather, and paper and you can cut puzzles. Metals can be etched.

Just so you know, one of our members happens to own an Epilog that can handle pieces 24×48 inches.

Visit Epilog's site and come prepared with questions so that we can learn everything we ever wanted to know about laser burning equipment on September 20th!



Matt Nowak Director of Programs



Guild Volunteers Build Furniture for Andre's

Andre's Confiserie Suisse contacted the Guild a few months ago to build additional pieces of furniture for their remodeled tea room. (The Guild built the original furniture many years ago, and it still looks great!)

Andre's veteran, Dave Kraatz, refabricated most of the templates and fixtures needed. Guild volunteers donated well over 600 hours between May and July replicating Andre's existing furniture. They built tables, booths, and a massive 14-footlong bench.

This project is just one example of the projects member volunteers take on to raise funds for the operation of the Guild. This project netted the Guild approximately \$10,000.

Thanks to all who jumped in and donated their time and talents!

Roger Bartlett Vice-President



A Tradition Gasps

After several discussions over time, and a review of the amount of funds raised against the level of volunteer interest, the Board of Directors of the Kansas City Woodworkers' Guild has decided not to run the traditional November Auction fundraiser this year.

The additional funds generated by the Andre's project, as well as ongoing turf box orders, more than offset the loss of revenue from the auction. However, this points out the increasing importance of volunteerism surrounding the various fee generating activities of the Guild.

In the meantime, we anticipate a general sadness overwhelming the myriad old, but still useful, woodworking tools on dusty shelves around the region. Perhaps this will generate additional bargains being advertised in the Guild's weekly "Classified Ads" publication.

September Skill-Builder: CNC Skills

On the first Saturday of September, Professor Chuck Saunders took us on a journey into the world of the Computer Numerical Control (CNC) router system. The small but enthusiastic group started in the library where we learned how the CNC router functions and what you need to start making your own intriguing designs in wood.

We then moved into the CNC room (small room near the front of the shop) and looked at the actual set-up and operation of the Guild's Legacy CNC Router.

This was a good introduction. But, If you wanted to try the CNC Router but did not know where to start and you think that a class that included a couple of small projects would help, let me know and I can start working on putting something together.

Norm Carpenter, Assistant Training Director

More Numbers Call for More Focus

With current membership now exceeding 750 people, our Shop will get busier during Open Shop sessions, especially as we approach this year's Holiday season. With that in mind, I want to share a few reminders to help keep us all as safe as woodworkers in a community setting can be:

Safety glasses are a must!

When I remind a member that they aren't wearing their safety glasses in the Shop, my blood pressure rises when they respond that it's because they're not operating a machine. Wrong answer. Our rule is, "Wear safety glasses with side shields when the shop is in operation, wherever you are working, not just when you are using a machine yourself. Glasses should be ANSI Z87.1 rated."

Push blocks need love too.

I tried to revive most of our plastic push blocks some months ago, but the foam material I used has not held up well. Loose pad material can present a safety hazard. So, if you find one of the blocks that currently has its pad just barely hanging on (or worse), bring it to the Foreman's attention, so that it can be re-adhered with contact cement or replaced.

Open House October 1st

The next big event for the Guild is our annual Open House. It will be held Sunday, October 1st from 9am—3pm. This year, we're focusing on you so bring your families young and old! We're having Chris Cakes from 9 to noon and various demonstrations throughout the day.

Kids will have the opportunity to build a birdhouse or toy truck (with you). Take a stroll through the shop and see some familiar faces and new equipment.

Then, keep tuned in here for the Christmas Dinner!

See you in the Shop!

Alex Scott, Director of Events

Cleaning is everybody's business.

After you make a mess, clean it up. That practice is only fair in a community shop and only takes a minute. Doing your part will cut down on dust in the air that we all breathe and lessen the chances of someone falling or otherwise injuring themselves, if they were to slip on stuff on the floor.

The Foreman wants to hear from you.

If you encounter any aspect of a machine or shop area that you determine to be unsafe, please bring it to the attention of the Shop Foreman on duty at the time. Chuck Saunders has specified that protocol for consistency sake in getting such issues rectified ASAP.

Thanks for your Focus on Safety!

John Sloss Director of Safety



SEPTEMBER SPECIALS

25/32" AROMATIC CEDAR

\$2.19 PER BD FT

25/32" BIRCH

\$3.19 PER BD FT

25/32" RUSTIC HICKORY

\$2.29 PER BD FT

25/32" RED OAK SHORTS

\$2.29 PER BD FT

25/32" ALDER SUPERIOR

\$4.19 PER BD FT

GOLD FANCY SLIMLINE
PEN KIT

\$2.50 EACH

RHODIUM OLYMPIAN II
PEN KIT

\$16.99 EACH



Greg Strasser; Rocking Cycle – Fir & Paint



Mike McCauley Plant Stand - Firewood Plank & Dried Limbs, **Spar Urethane**



Meghan McCauley - Age: 7 (Daughter of Cristopher); Night Stand - Pine; Pink & Purple Paint.



Wayne Peterson Box - Maple & Lacewood

KCWG Leadership	Name
President : president@kcwoodworkersguild.org	Roland Mohler
Vice-President : vicepresident@kcwoodworkersguild.org	Roger Bartlett
Secretary: secretary@kcwoodworkersguild.org	Sharon Pugh
Treasurer : treasurer@kcwoodworkersguild.org	Gary Mielke
Member-at-Large : memberatlarge@kcwoodworkersguild.org	Tim Locke
Director of Events : events@kcwoodworkersguild.org	Bill Lintner
Director of Membership : membership@kcwoodworkersguild.org	Wayne Peterson
Director of Communication : communication@kcwoodworkersguild.org	Dick Kammer
Director of Sponsorship : sponsorship@kcwoodworkersguild.org	Craig Arnold
Director of Training: training@kcwoodworkersguild.org	David Kraatz
Director of Programs : programs@kcwoodworkersguild.org	Matt Nowak
Director of Assets : assets@kcwoodworkersguild.org	Chuck Saunders
Director of Safety : safety@kcwoodworkersguild.org	John Sloss
Newsletter Editor : newsletter@kcwoodworkersguild.org	Brandon Mason
Web Master : webmaster@kcwoodworkersguild.org	
Librarian : library@kcwoodworkersguild.org	Andrew Carr

Find us on the Web at www.kcwoodworkersguild.org. Have a suggestion for the Guild? Idea for a program, clinic, workshop? Contact us using the emails addresses below.

KCWG Open Shop Schedule for Sept. 2017

Но	our Beginning	9	10	11	12	1	2	3	4	5	6	7	8	9	
	Fri, Sept. 01										Andrew	Carr			
8	Sat, Sept. 02	Mike Joi	nes				Skill Bu	ilder	George	Rexroad					
S	Sun, Sept. 03		Chuck S	aunders				Power '	Fool SIG Realis	tic Bird C	arving				
Ηοι	ur Beginning	9	10	11	12	1	2	3	4	5	6	7	8	9	
М	lon, Sept. 04					Ron Ha	w			Gary Str	ohm				
Т	ue, Sept. 05	Jerry Thompson			Craig A	rnold						Kara Pa	ris		
W	ed, Sept. 06	Roger Bartlett									LC Meeting				
Т	hu, Sept. 07				1						Trad. Ba	andsaw			
	Fri, Sept. 08										David Kraatz			Г	
	72 0.50										Trad	itional B	andsaw E	Boxe	
5	Sat, Sept. 09	David K	raatz			Norm C	arpenter							ardh	
	Sun, Sept. 10		Rob You	ıng					Mark Wa	ugh					
					12	1	2	3	4		6	7	8	9	
	ur Beginning Ion, Sept. 11	9	10	11	12	Ron Ha		3	4	5	0		Turners	9	
-	ue, Sept. 12	Jerry Th	ompson		Ron Lo	-		Craig A	mold		Roland I				
7.	uo, oept. 12		- III pauli					Stuly A			, condition	approximate and the	ommittee		
14/	lad Cant 12	0.1.0.1											Saw SIG		
		Bob Caldewell										100000000000000000000000000000000000000			
030	hu, Sept. 14		elke								Basic Woodw		loodwork	ing	
-	Fri, Sept. 15							Ç e	faty		Brad Sw	aters			
5	Sat, Sept. 16	Scroll Saw Class						Orien		ntation George I					
				-		No O		n Shop							
S	Sun, Sept. 17		Chuck S	aunders											
Ηοι	ur Beginning	9	10	11	12	1	2	3	4	5	6	7	8	9	
M	lon, Sept. 18						Ron Ha	w			Gary Str	ohm			
											Precision	Box Cons	truction - 6	:30 -	
T	ue, Sept. 19	Jerry Th	ompson		Craig A	rnold						3			
W	ed, Sept. 20	Roger Bartlett										Genera	Meeting		
Т	hu, Sept. 21	Gary Mielke										Basic W	/oodwork	ing	
100	Fri, Sept. 22										David K	raatz			
	Sat, Sept. 23	David K	raatz												
			w Puzzle	Box											
S	Sun, Sept. 24	Rob Young		Hand Tool SIG No Open Shop			Wayne Peterson								
Ног	ur Beginning	9	10	11	12	1	2	3	4	5	6	7	8	9	
	lon, Sept. 25						Ron Ha			1	1				
											Precision	Box Cons	truction - 6	:30 -	
Т	ue, Sept. 26	Jerry Th	ompson		Ron Los	max		Craig A	mold		Roland I	Mohler			
(0.5)	,				W.				- Ann			Section 1	arvers SIG		
W	ed, Sept. 27	Bob Cal	dwell								Kevin Th				
770u, Ospt. 21		Joseph									The second	G - 6:30			
Т	hu, Sept. 28	Gany Mielke										Basic Woodworkin			
-	HIND 1929 - 30 DAYS											Jusic V	Journoll	l l	
	Fri, Sept. 29				-										
	Sat, Sept. 30	ALC: NO.													

Tentative

KCWG Open Shop Schedule for Oct. 2017 Green shaded areas are the only Open Shop times. Hour Beginning 9 10 11 12 1 2 6 7 Sun, Oct. 01 **Annual Open House** Mon, Oct. 02 Gary Strohm Ron Haw Precision Box Construction II Tue, Oct. 03 Jerry Thompson Craig Amold Kara Paris Cherry Craftsman Book Rack Wed, Oct. 04 Roger Bartlett LC Meeting Thu, Oct. 05 Gary Mielke Basic Woodworking Fri, Oct. 06 Sat, Oct. 07 Mike Jones George Rexroad Sun, Oct. 08 Rob Young Mark Waugh Hour Beginning Mon, Oct. 09 **Wood Turners** Tue, Oct. 10 Jerry Thompson Ron Lomax Craig Arnold Roland Mohler Cherry Craftsman Book Rack Safety Committee Scroll Saw SIG Wed, Oct. 11 Bob Caldewell Build a Marquetry Inlaid Jewelry Box Thu, Oct. 12 Gary Mielke Basic Woodworking Build a Marquetry Inlaid Jewelry Box Fri, Oct. 13 Build a Marquetry Inlaid Jewelry Box David Kraatz Sat, Oct. 14 David Kraatz Norm Carpenter Scroll Saw Class Build a Marquetry Inlaid Jewelry Box Sun, Oct. 15 Chuck Saunders Hour Beginning 9 Mon, Oct. 16 Ron Haw Gary Strohm **Build a Marquetry Inlaid Jewelry Box** Cherry Craftsman Book Rack Precision Box Construction II Tue, Oct. 17 Jerry Thompson Wed, Oct. 18 Roger Bartlett General Meeting Thu. Oct. 19 Gary Mielke Basic Woodworking Fri, Oct. 20 Sat, Oct. 21 Bill Lintner George Rexroad Sun, Oct. 22 Rob Young nd Tool SIC/Orientation 4 1 3 12 10 Hour Beginning 9 Precision Box Construction II Mon, Oct. 23 Tue, Oct. 24 Jerry Thompson Craig Arnold Tool Kit: Sharpening Wood Carvers SIG Wed, Oct. 25 Bob Caldwell Kevin Thomas CNC SIG - 6:30 Thu, Oct. 26 Gary Mielke Basic Woodworking Fri, Oct. 27 David Kraatz Sat, Oct. 28 David Kraatz Sun, Oct 29 Mon, Oct 30 Precision Box Construction II

Our Sponsors

Re-View












Van-Ton Machine Specialties











Strasser Hardware





Neal Ray's Photography








Wood Haven, Inc.









5315 Raytown Road Raytown, MO 64133 (816) 581-9685



AMERICAN WALNUT CO